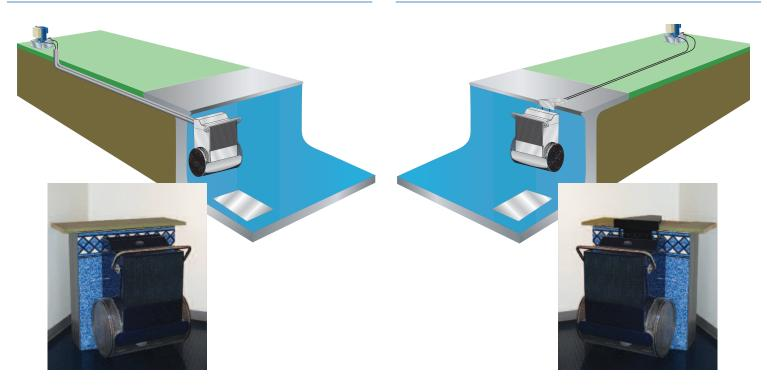
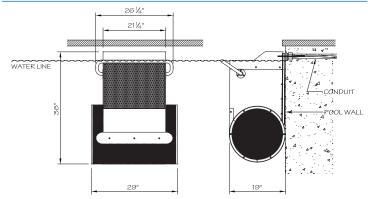


Wall Mount Model

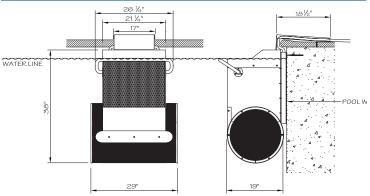
Deck Mount Model



Wall Mount Model Dimensions



Deck Mount Model Dimensions



Specifications:

| Construction | Corrosion resistant 316L stainless steel, thermoformed acrylic |
|-----------------------|---|
| Water Inlet | 19" x 29" 2008 VGB compliant, cylindrical inlet grill |
| Water Outlet | 21" × 15" injected molded, impact resistant ABS grill |
| Swim Speed Control | Water-resistant, wireless, remote control with 52 preprogrammed speeds. Maximum 70-second 100-yard pace |
| Swim Pace Display | 7" high-visibility digital LED display (optional) |
| Swim Propulsion Unit | Hydraulically-powered, 16", low-turbulence propeller with proprietary water straightening technology. 120 lbs. |
| Hydraulic Power Unit | 5hp electric powered system located up to 200' from pool. Pumps up to 4.8 gpm of biodegradable hydraulic fluid. 143 lbs. |
| Electric Requirements | 208–240 volts, 50/60 Hz, 30 Amp GFCI service |
| Warranty | 2 Year |



2008 VGB Compliant



1601 Dutton Mill Rd Aston, PA 19014 888-992-7946\610.497.5475

www.endlesspooldealer.com

© 2011 Endless Pools, Inc. Patents Pending FL07 2-11

